Treatment Capacity in Illinois

Commission on Criminal Justice and Sentencing Reform

Wednesday, June 3rd, 2015 1:00pm to 5:00pm



Introduction

- What is the treatment capacity in Illinois?
 - For mental health?
 - For substance abuse?
 - For forensic population?
- Where are the resources located?
- What are the data limitations?



Mental Health Treatment Capacity



Mental Health Treatment Numbers in Illinois

Private Hospitals

113,781 admissions to **3,481 beds** in 2010

State Hospitals

8,586 admissions to **1,324 beds** in FY2012

Incarceration (Jails)

1,400 of the 9,600 **inmates** in Cook County Jail receive DMH-Funded psychiatric services Incarceration (Prisons)

11,300 with mental illness needs in FY2012

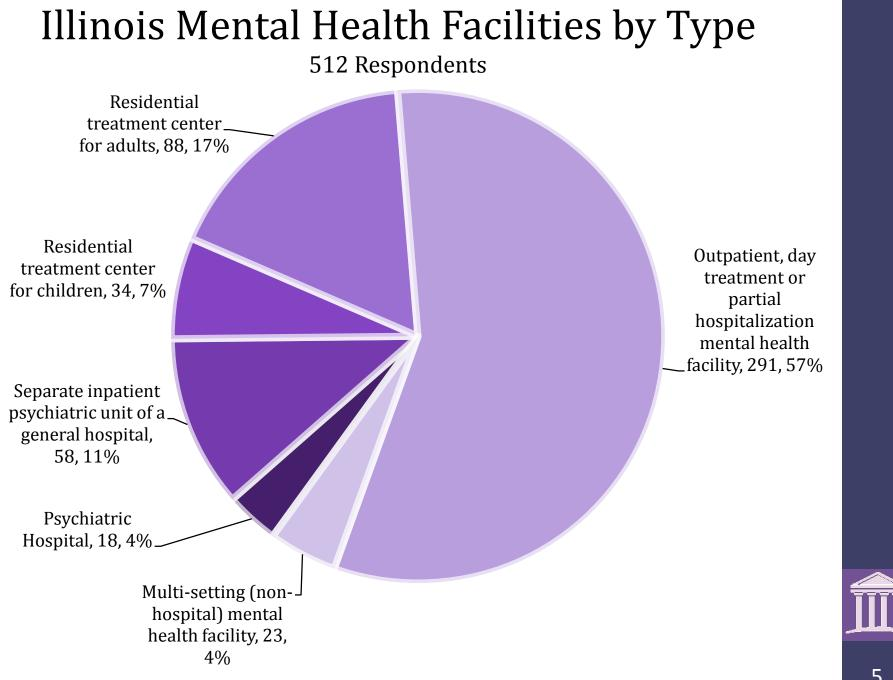
Private Community-Based

Currently researching for additional data State Community-Based

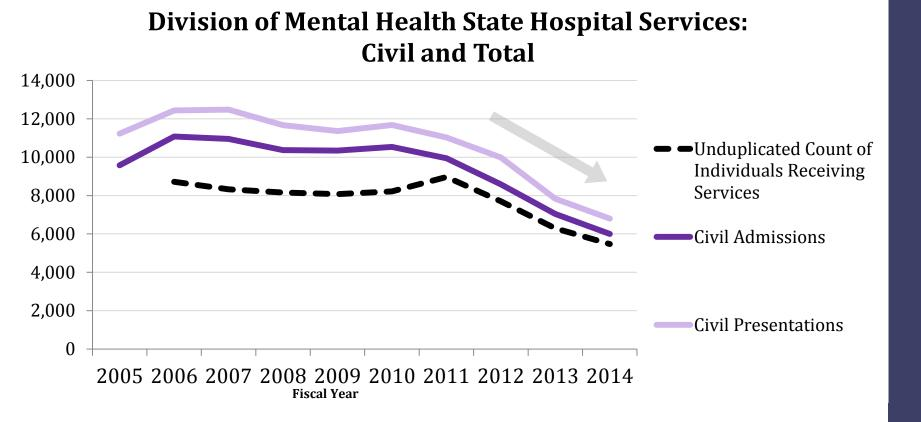
136,047 receiving treatment in FY2012



Source: Illinois Department of Human Services, Illinois Mental Health 2013-2018 Strategic Plan; Dr. Anderson Freeman and DMH staff.



Source: SPAC analysis of N-MHSS data, SAMHSA, 2010.

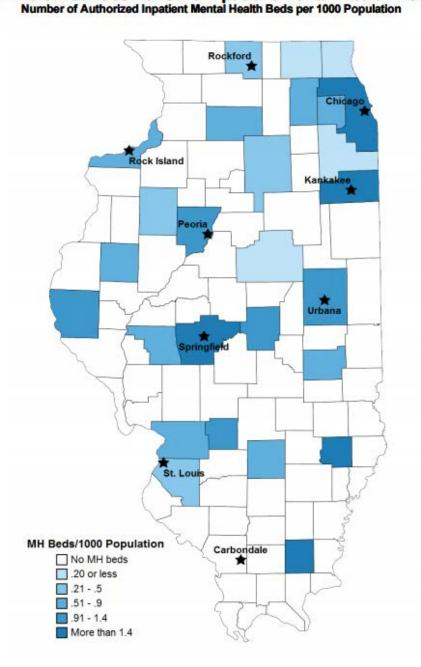


Civil admissions and presentations (sent to hospital, may not end in admission), as well as total served, are **down almost 40%.**



75 Illinois Counties Have No Inpatient Mental Health Beds

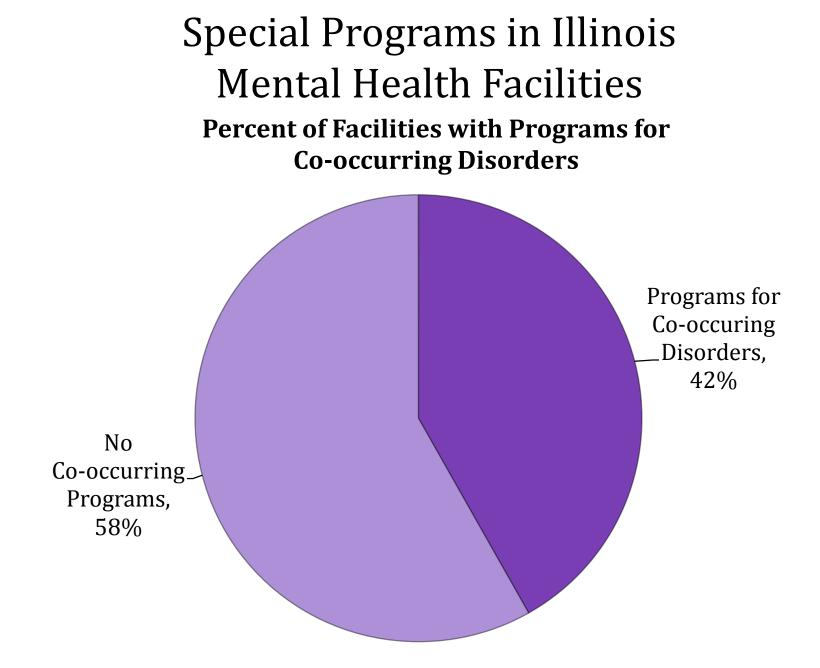
- Illinois has 222 hospitals spanning 80 counties in Illinois.
 - 22 counties do NOT have a hospital.
- 80 hospitals have authorized psychiatric beds, for a total of 3,927 authorized psychiatric beds.
 - 52 counties do NOT have authorized psychiatric hospital beds.
- 28 counties have inpatient behavioral health providers.
 - 75 counties do NOT have inpatient behavioral health providers .
- Over half of Illinois counties lack sufficient numbers of psychiatrists.



Source: Illinois Hospital Association, Facts & Figures, 2015.



7





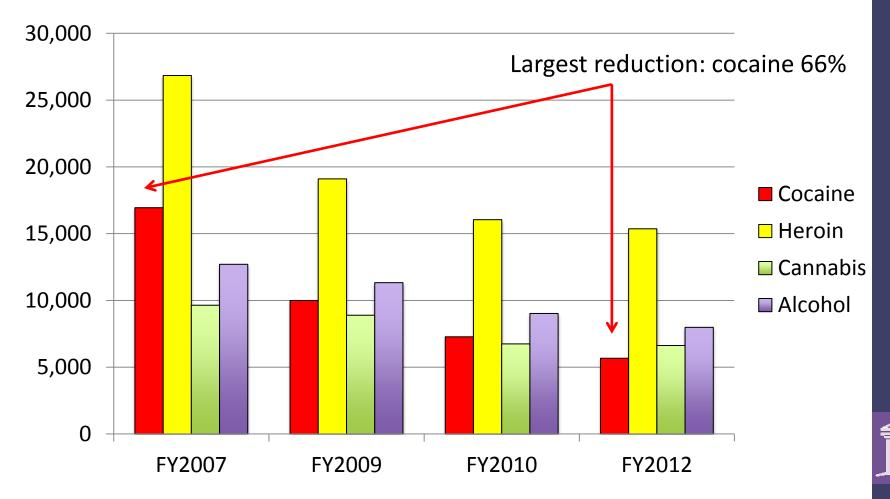
Source: SPAC analysis of N-MHSS data, SAMHSA, 2010.

8

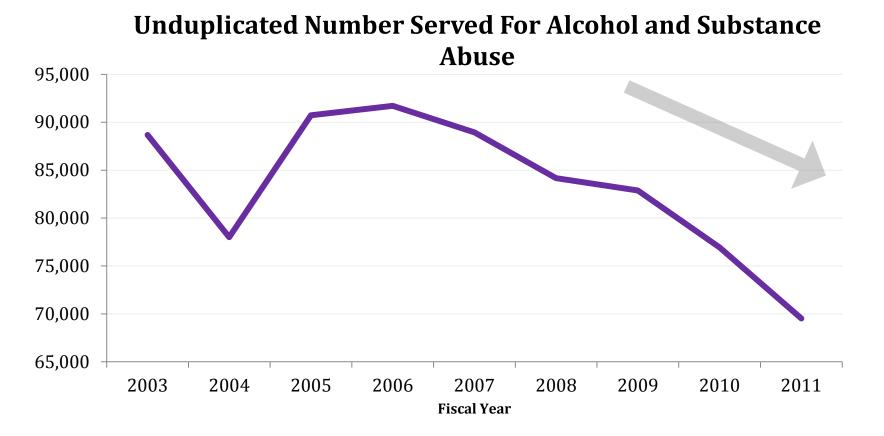
Substance Abuse Treatment Capacity



Admissions of Chicago Residents to Publicly Funded Treatment Programs, <u>by Primary</u> <u>Substance</u>: FY2007 – FY2012



Declining Admissions for Substance Abuse



The number served **declined over 21%** since 2003.

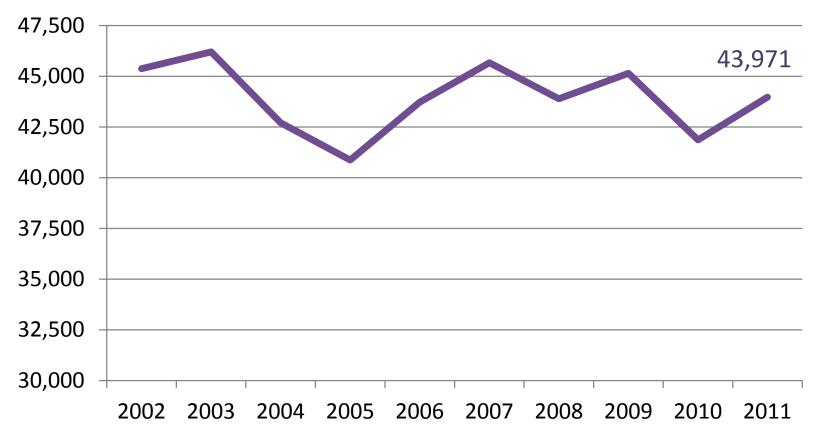
Declining admissions do not mean declining need.

Source: Illinois Auditor General DHS Financial Audits.



11

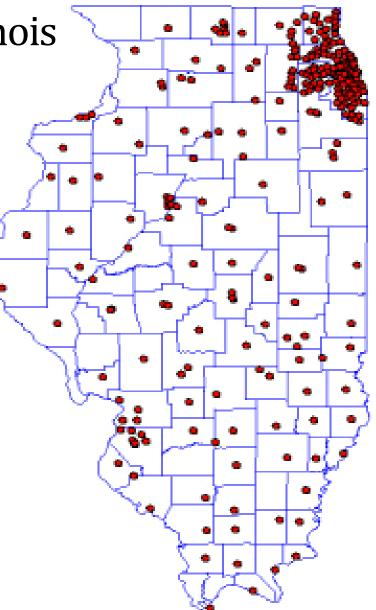
Number of Clients in Community-Based Treatment as of March 30th of Each Year





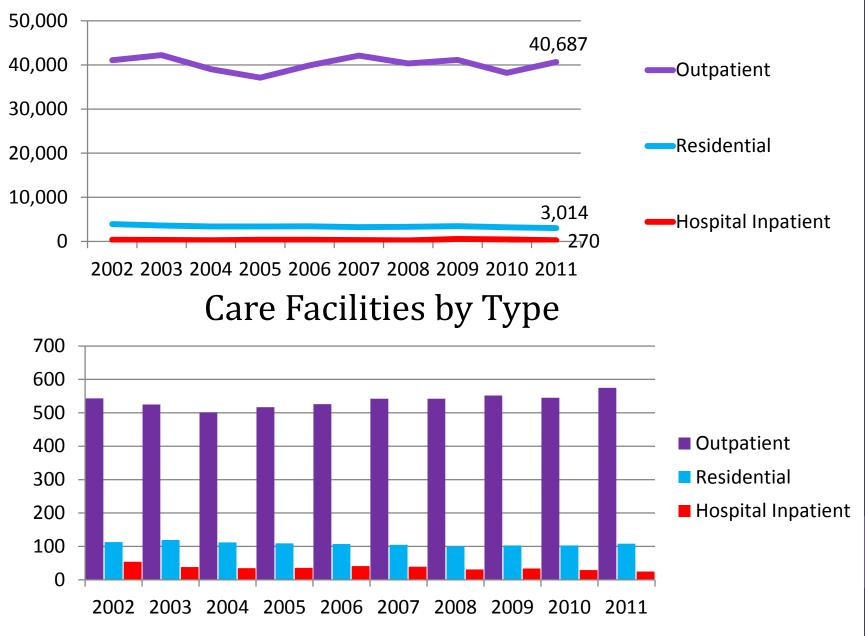
Geographic Distribution of Substance Abuse Treatment Facilities In Illinois

- 11 counties had no one respond to the survey.
- 638 facilities responded to a survey by the National Survey of Substance Abuse Treatment Services Survey (N-SSATS) out of 663 surveyed.
- Each red dot on the map represents one responding facility.



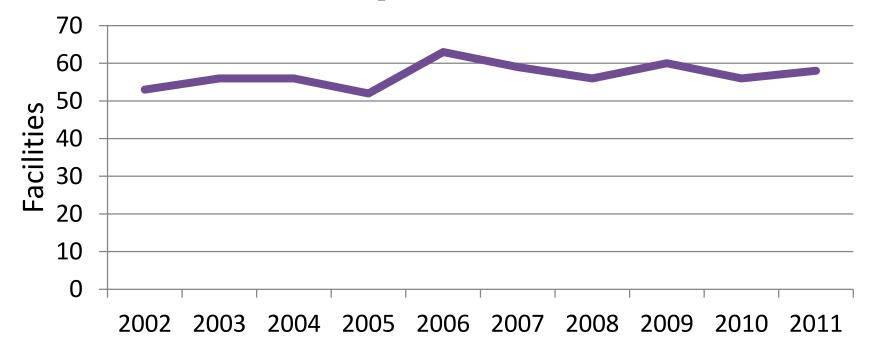
Source: N-SSATS Illinois State Profile, SAMHSA, 2011.

Patients by Type of Facility



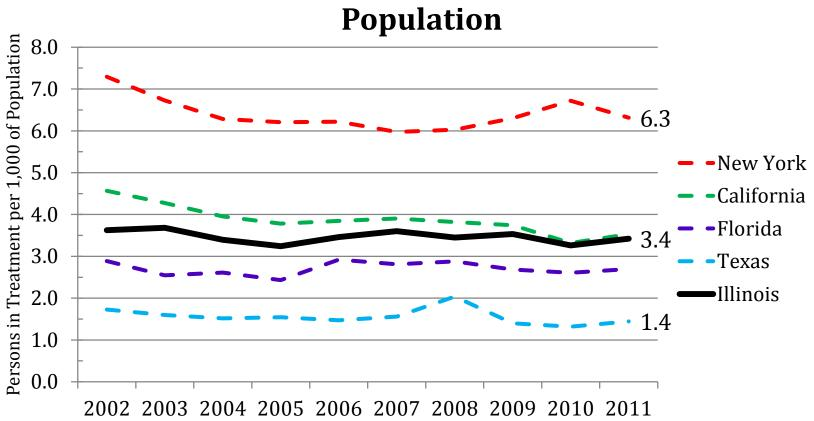
Source: N-SSATS Illinois State Profile, SAMHSA, 2002-2011.

Number of Illinois Facilities with Medication-Assisted Treatment for Opioid Dependence





Source: N-SSATS Illinois State Profile, SAMHSA, 2002-2011.

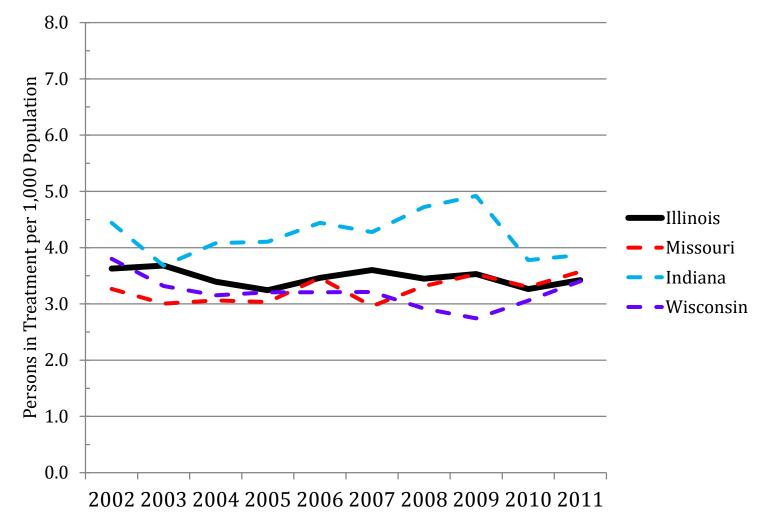


Substance Abuse Treatment Rate per 1,000

Treatment rate provides a metric to compare between states. Calculated by dividing the total number receiving treatment by the state population.



Treatment Rate Comparison With Regional States



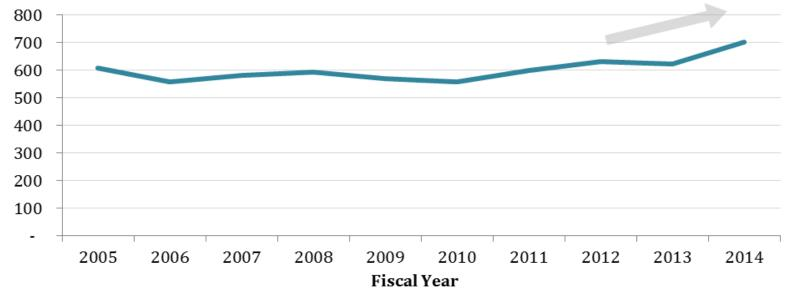


Source: N-SSATS Illinois State Profile, SAMHSA, 2002-2011.

Forensic Population



Division of Mental Health State Hospitals Forensic Admissions



Forensic admissions to state mental health hospitals have **increased 15%** since 2005.

These admissions are for those found Unfit to Stand Trial (UST) or Not Guilty by Reason of Insanity (NGRI), and nearly 20% are for misdemeanor offenses.

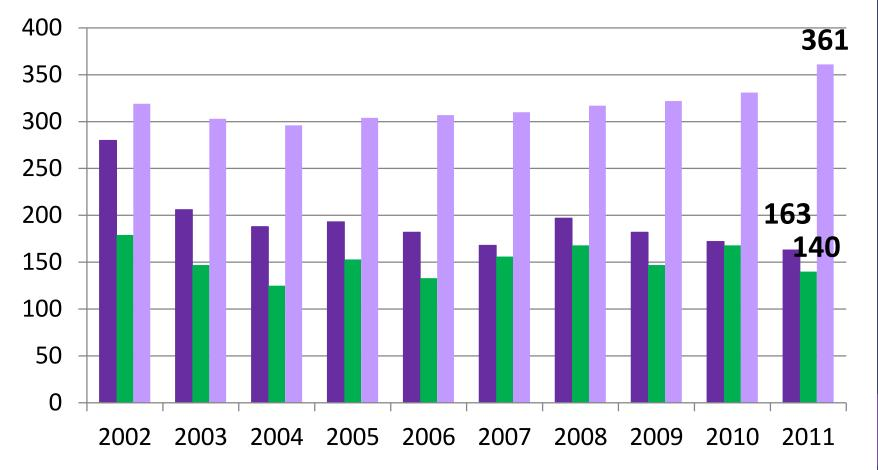
Waiting list for admission is 80+ persons, with wait times 30 to 40 days.



Source: SPAC analysis of figures provided by Dr. Anderson Freeman and DMH staff.

Number of Special Programs in Treatment Facilities

Co-occuring Disorder Criminal Justice clients DUI/DWI offenders



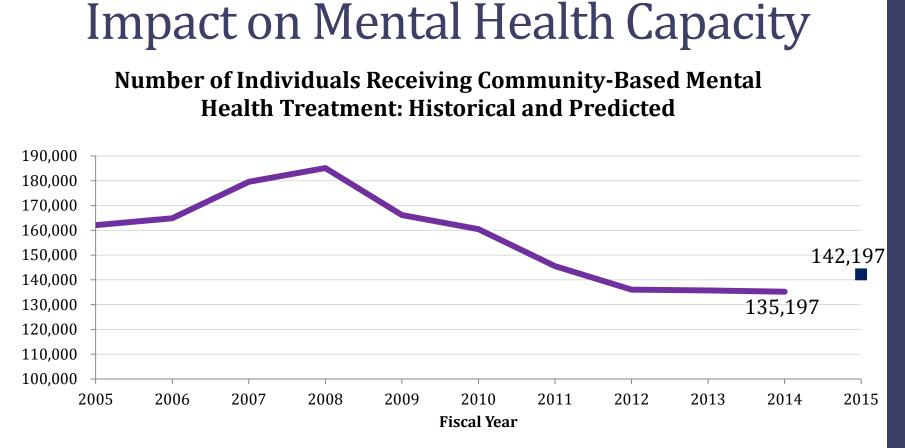




Source: SPAC analysis of N-MHSS data, SAMHSA, 2010.

Impact of Reduction





The Bureau of Justice Statistics estimates that **55% of male inmates** and **73% of female inmates** have mental health needs. Applying this estimate to the reduction goal of 12,000 means an **additional 7,000 individuals** accessing mental health treatment in the community.

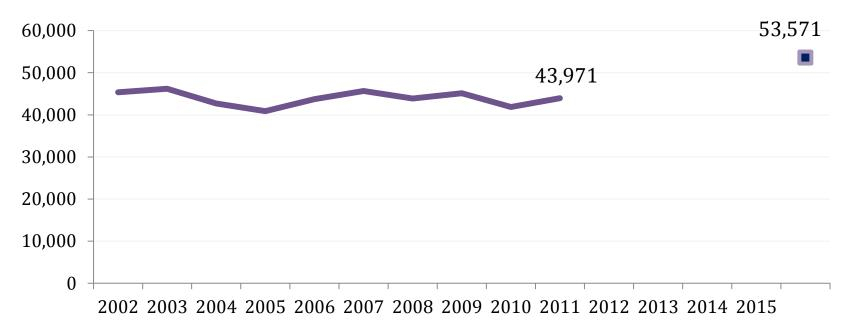
That is a 5% increase over 2014 numbers.



Source: SPAC analysis of figures provided by Dr. Anderson Freeman and DMH staff.

Impact on Substance Abuse Capacity

Number in Substance Abuse Treatment: Historical and Predicted



The Centers for Disease Control and Prevention estimates that **80% of inmates** have substance abuse problems. Applying that to the reduction goal would mean **9,600 individuals** will have substance abuse issues and will need community-based treatment.

That is a **21% increase** in population served.

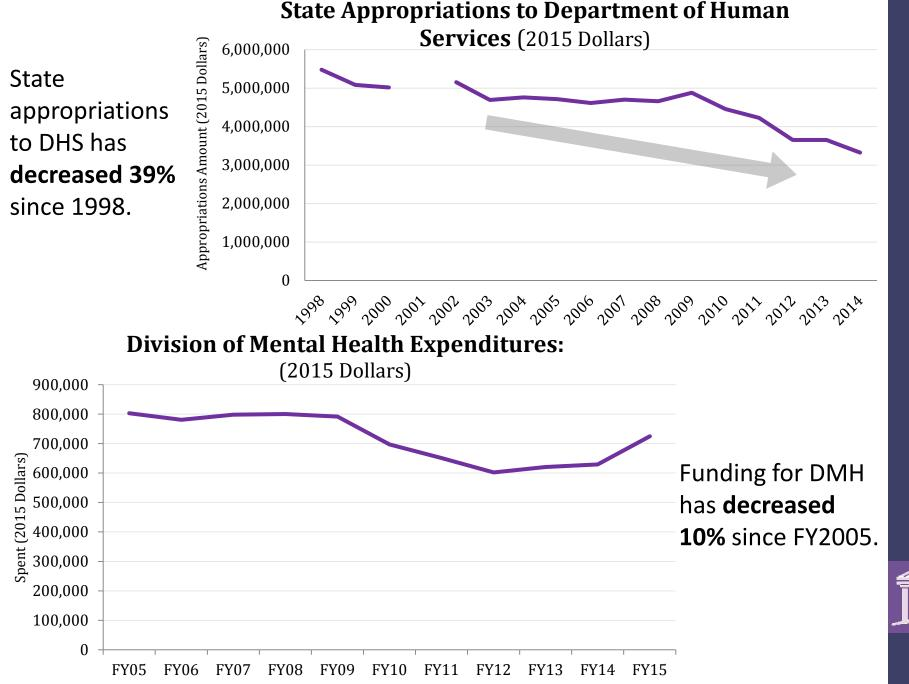
Source: N-SSATS Illinois State Profile, SAMHSA, 2002-2011.



24

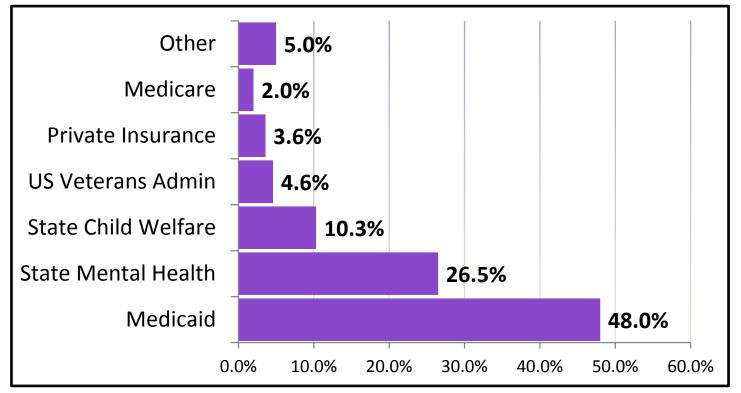
Funding





Source: SPAC analysis of figures provided by Dr. Anderson Freeman and DMH staff; Illinois Auditor General DHS Financial Audits

Primary Funding Source in Illinois Mental Health Facilities



512 Facilities Surveyed in Illinois

Of 442 responses, **306 (69%) had one primary funding source** that made up over half of their overall revenue.



General Sources

- This information is specific to the state of Illinois.
- Information was gathered from:
 - Special thanks to Dr. Anderson Freeman and his staff at the Division of Mental Health for their data on funding and numbers served.
 - Illinois Auditor General Financial Audits on Department of Human Services.
 - the National Survey of Substance Abuse Treatment Services (N-SSATS) Survey. This annual survey collects information on all substance abuse facilities, including both alcohol and drug abuse, and in facilities private and public. They produce state profiles of their findings for 2002 through 2011, available on their website.
 - the National Mental Health Services Survey (N-MHSS). Surveys all mental health facilities in US, both private and public, available for 2010.
 - Both surveys are conducted by Substance Abuse and Mental Health Services Administration (SAMHSA).
 - University of Illinois at Chicago (UIC) School of Public Health professor Larry Ouellette prepared the analysis of Illinois' publicly-funded admissions for substance abuse.
 - Illinois Hospital Association tallies the number of hospitals, authorized beds, and behavioral health providers by county across the state of Illinois.
 - Other figures gathered from various sources such as the National Alliance on Mental Illness (NAMI), Illinois Department of Health Services, and Illinois Department of Public Health (Center for Rural Health).



References

• Slide 4: Illinois Department of Human Services, Illinois Mental Health 2013-2018 Strategic Plan. Available at:

https://www.dhs.state.il.us/onenetlibrary/27897/documents/mental%20health/marysmith/strategic plan/mentalhealthservicesfiveyearstrategicplan2013.pdf, p.3 of Appendix B.

- **Slide 7**: Illinois Hospital Association. (2015). *Facts & Figures*. Available at: http://www.ihatoday.org/News-and-Reports/Facts-and-Figures/Maps.aspx
- **Slide 7 map**: Generated by IHA COMPdata informatics (April 02, 2014). Available at: http://www.ihatoday.org/uploadDocs/1/bhcountymap.pdf
- **Slide 8:** Estimate of comorbidity: National Institute on Drug Abuse. (2010). Comorbidity: Addiction and Other Mental Illnesses. Research Report Series. Available at https://www.drugabuse.gov/sites/default/files/rrcomorbidity.pdf
- Slides 8-9: Substance Abuse and Mental Health Services Administration (SAMHSA). (2010). National Mental Health Services Survey (N-MHSS). Available at: http://www.icpsr.umich.edu/icpsrweb/SAMHDA/studies/34945#datasetsSection
- **Slide 12**: Graph created by Dr. Larry Ouellet of UIC, with data from the Illinois Department of Alcohol and Substance Abuse.
- Slides 13-17: Substance Abuse and Mental Health Services Administration (SAMHSA). (2002-2011). National Survey of Substance Abuse Treatment Services (N-SSATS) State Profiles. Available at:

http://wwwdasis.samhsa.gov/webt/tedsweb/tab_year.choose_year_state_profile?t_state=IL

- **Slide 23:** Estimate of mental health issues: Glaze, L.E. & James, D.J. (2006). Mental Health Problems of Prison and Jail Inmates. Bureau of Justice Statistics Special Report. Available at http://www.bjs.gov/index.cfm?ty=pbdetail&iid=789.
- Slide 24: Estimate of 80% with substance abuse issues from CDC report. U.S. Centers for Disease Control and Prevention, Substance Abuse Treatment for Drug Users in the Criminal Justice System, (Aug. 2001), available at: http://www.cdc.gov/idu/facts/cjsatreat.pdf

